COACH SERIES DESKS

The COACH series is characterised by outstanding design with a solid executive look.



ERGOLAN



COACH Desk / Modesty Panel / Three-Drawer Cabinet



COACH Desk / Two-Segment Side Cabinet

ERGOLAN



COACH Benching System (Double) With Partition / Three-Segment Side Cabinets

DESK TOP

- / 12 mm Compact Laminate with Black Filler
- / 18 mm Melamine Faced Chipboard (MFC) with 2 mm ABS edging
- / Cut-out for power hub

LEGS

/ Metal Tape 80 x 8 mm. Powder coated

/ Adjustable feet. Can be adjusted up to 10 mm

METAL FRAME


/ Fixed length. Metal profile **25x25 mm. Powder coated**

MODESTY PANEL

/ 12 mm Compact Laminate with Black Filler

/ 18 mm Melamine Faced Chipboard (MFC) with 2 mm ABS edging

/ Atached to the desk top with two metal brackets



METAL TRAY

/ Atached to the desk top.Powder coated



↑ Single metal tray

SIDE CABINET

/ 18mm Melamine Faced Chipboard (MFC)

/ Outer edges with 2 mm ABS edging

/ Inner edges with 0.4 mm ABS edging

/ Metabox soft-closing runners. White


/ Central locking

 Adjustable feet. Can be adjusted up to 10 mm



↑ Adjustable feet

ERGOLAN



SCREEN

- / 18 mm chipboard. Thermo-bonded wadding. Fabric
- / Atached to the desk top with two metal brackets





Metabox soft closing runners 1





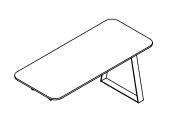




↑ Cut-out with plastic coverfor cable management



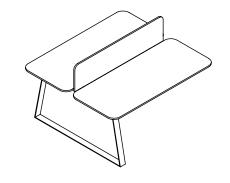




C16XL 1600 700 738 C18XL 1800 700 738 C16L 1600 700 744 C18L 1800 700 744



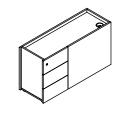
| C16XR | 1600 | 700 | 738 |
|-------|------|-----|-----|
| C18XR | 1800 | 700 | 738 |
| C16R | 1600 | 700 | 744 |
| C18R | 1800 | 700 | 744 |



| C26X | 1600 | 700 | 738 |
|------|------|-----|-----|
| C28X | 1800 | 700 | 738 |
| C26 | 1600 | 700 | 744 |
| C28 | 1800 | 700 | 744 |







C01L 430 550 630

C01R

430 550 630

C03L

1120 400 630

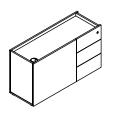


| | 10 |
|--|----|
| | |
| | |

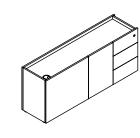
| CP6T | 1400 | 22 | 350 |
|------|------|----|-----|
| CP8T | 1600 | 22 | 350 |

| | 6 |
|-------------|---|
| 6 55 | |

| CU6X | 1000 | 12 | 350 |
|------|------|----|-----|
| CP8X | 1200 | 12 | 350 |
| CU6 | 1000 | 18 | 350 |
| CU8 | 1200 | 18 | 350 |
| CU6 | 1000 | 18 | 350 |







C03R 1120 400 630

C05L

1520 400 630

C05R 1520 400 630

METAL

W3


RAL 9003 white,

smooth matt





RAL 9006, metallic




G2 RAL 7012 basalt grey, smooth matt



B RAL 9005 black, smooth matt






1 W10003VV White, Pfleiderer

FABRIC Viggo

| 10 Sugar | 36 Cinnamon | 3 Avocado | 5 Curry | 11 Rose hip | 51 Lilac |
|--------------|--|------------|---------------------|----------------------|----------|
| | | | | | |
| 2 Indigo | 17 Tin | 7 Graphite | | | |
| Manufacturer | Composition | Width | Abrasion resistance | Weight | Pilling |
| Nevotex | 93% Polyester 5% Cotton 2% Nylon | 140 cm | 78 700 MD | 300 g/m ² | 4 |

ERGOLAN



2 U708 ST9 Light Grey, Egger



U12290MP Anthracite, Pfleiderer



8 3025 SN Light Sonoma Oak, Kronospan



6 **R20119LN American** Oak, Pfleiderer



9 R20168 LN Sherwood Mocca, Pfleiderer



32 Soda

COMPACT



C1 12mm Compact White VV 13XLS, black core

Flammability

BS 5852:1979 part 1 EN 1021 1:2014